



The effect in th sending countries

Lessson 13

Alessandra Venturini The economics of migration

Co-funded by the Erasmus+ Programme of the European Union



Outline of the introductory lesson

- 1-History
- 2-Definitions
- 3-Numbers
- 4-Directions
- 5-Europe
- 6-Nationalities and Types
- 7-Non documented migration
- 8-Determinants
- 9-Solution

The effect



- The effect of migration in the sending countries
- Population: size, growth and skill composition
- Growth of the economy
- Employment rate
- Wealth-poverty
- Through remittances and mouvement of human capital





REMITTANCES

A-Channel of entrance of remittances:

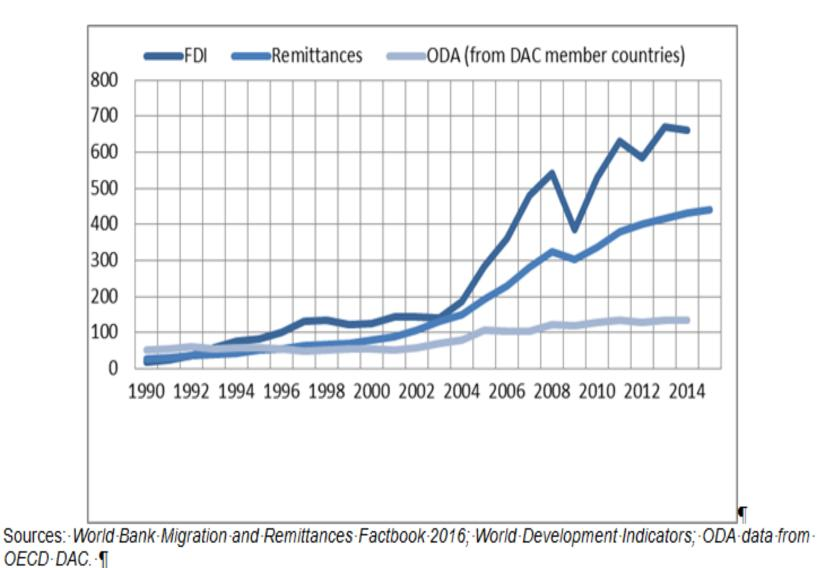
- -banks, (loans)
- -money transfers,
- -friends,
- -in kind

Difficult to measure

Co-funded by the Erasmus+ Programme of the European Union



Figure 6.10: Remittances to developing countries far exceeds Official Development Assistance (ODA)

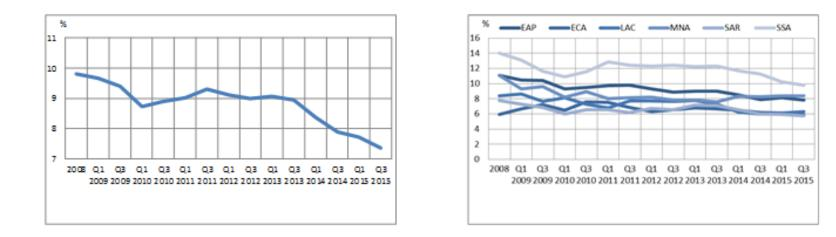


Co-funded by the Erasmus+ Programme of the European Union



¶

Figure-6.13: Overall remittances costs have fallen by approximately 2 percentage points since 2009, but costs vary greatly across regions ¶

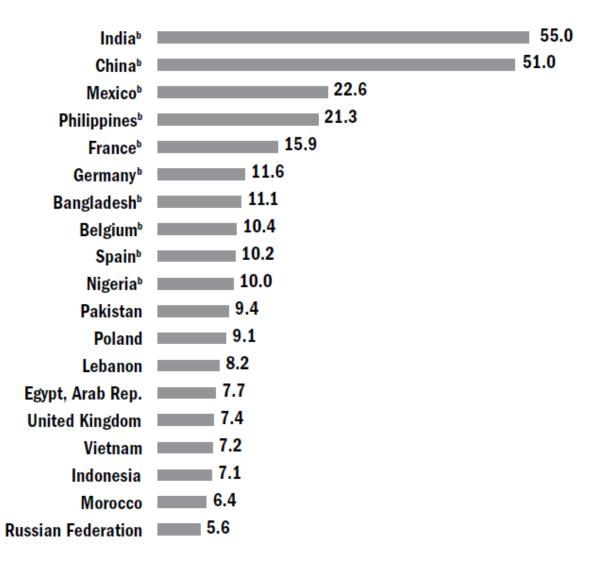


Source: The World Bank, Remittance Prices Worldwide, available at http://remittanceprices.worldbank.org"



Top Remittance-Receiving Countries^a, 2010e

US\$ billions

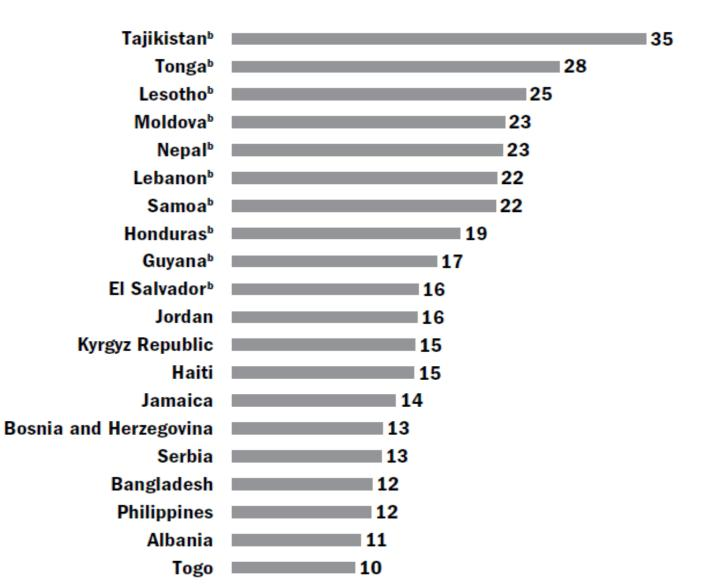


Co-funded by the Erasmus+ Programme of the European Union



Top Remittance-Receiving Countries^a, 2009

percentage of GDP





- B-Destination of remittances:
- Consumption
- Education
- Investment, house, land and business
- C-MacroEffects:
- balance of payments and growth
- social remittances i.e. democracy
- D-Micro Effects:
- poverty,
- income dispersion,
- child labour, school attendance,
- discourage incentive to work Amuedo-Dorantes, Pozo AER 2006
- financial development



	Flow of remittances received (2007, billion US\$)	Remittances % of GDP (2006)
Morocco	5.7	9,5%
Algeria	2.9	2.2%
Tunisia	1.7	5%
Egypt	5.9	5%
Palestine	0.6	14.7%
Jordan	2.9	20.3%
Lebanon	5.5	22.8%
Syria	0.8	2.3%

Co-funded by the Erasmus+ Programme of the European Union



• FINANCIAL DEVELOPMENT

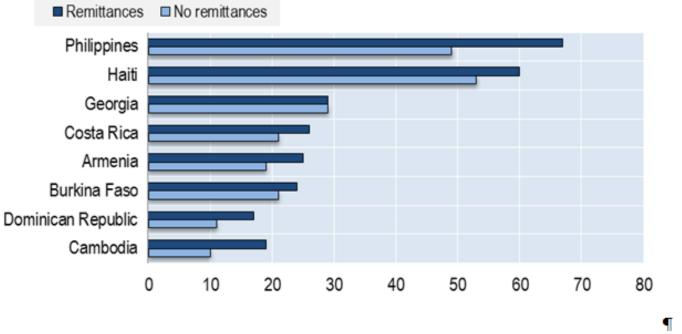
- Underdevelopment is coupled with under financial development, and remittances can contribute to reduce financial constraints and favour investments and growth.
- The difficulties in borrowing in developing or, in transition countries, in reducing growth, and remittances can substitute or integrate the formal financial system in an efficient way given the lower cost (no interest rate or bribe to pay) and larger diffusion being closer to the final user.
- Giuliano and Ruiz-Arranz (2005) Muncada (2005)
- Aggarwal, Demirguç-Kunt and Martinez Peria (2011)

Т

Co-funded by the Erasmus+ Programme of the European Union



Figure 6.11: Share of households owning real-estate, by remittance status

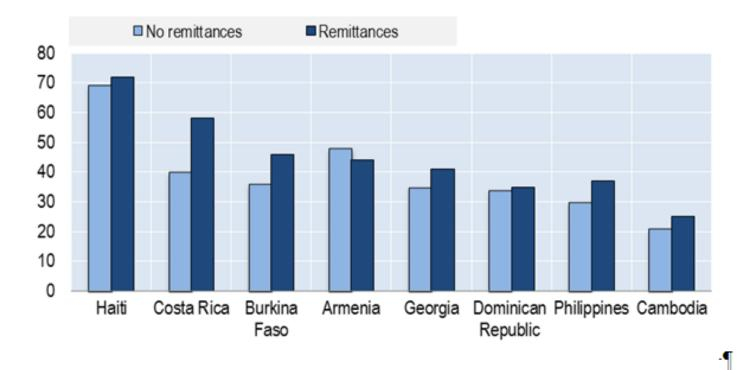


 $Note: Real \cdot estate \cdot include \cdot non-agriculture \cdot land \cdot and / or \cdot housing \cdot other \cdot than \cdot house \cdot used \cdot as \cdot accommodation \cdot by \cdot the \cdot household. \label{eq:second}$

Co-funded by the Erasmus+ Programme of the European Union



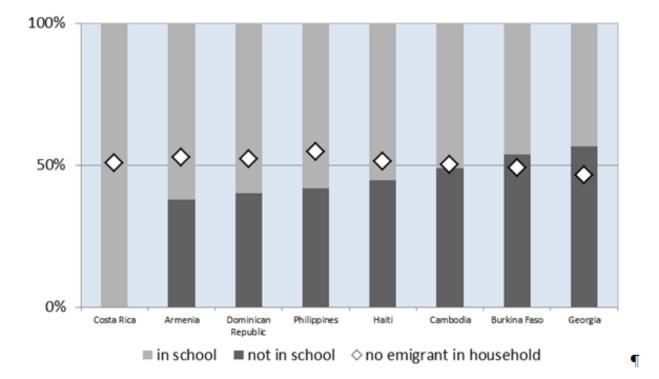
Figure-6.12: Share of youth (aged 18-22) enrolled in education, by remittance status



Co-funded by the Erasmus+ Programme of the European Union



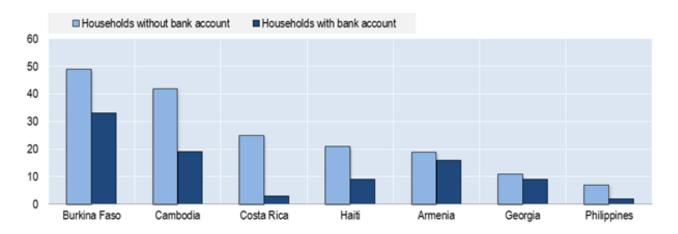
Figure 6.7: Ratio of the share of children (6-15) with an emigrated member from the household between those attending school or not



Co-funded by the Erasmus+ Programme of the European Union



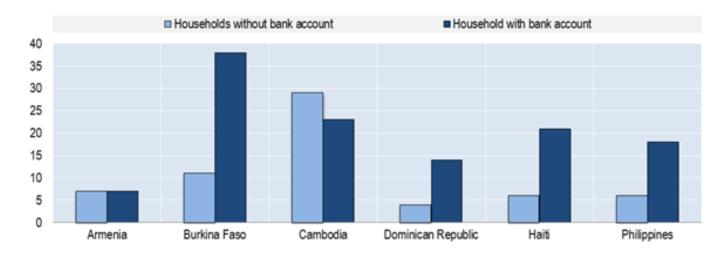
Figure-6.14: Share of households receiving remittances through informal channels, by bank account status



Co-funded by the Erasmus+ Programme of the European Union



Figure-6.15:-Share-of-households-that-accumulated-savings-after-a-migrant-left,-by-bank-account-status







• REMITTANCES AND THE LABOUR MARKET

• Remittances has not to be only a subsidy

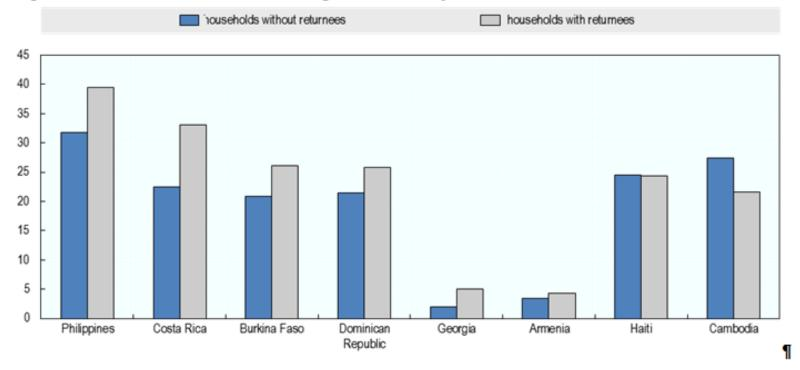
• Return migrant should find a job or even a selfemployed job.

• Veneto and Calabria or Sicily

Co-funded by the Erasmus+ Programme of the European Union



Figure 6.16. Share of households running businesses, by whether households have returnees or not.



Co-funded by the Erasmus+ Programme of the European Union



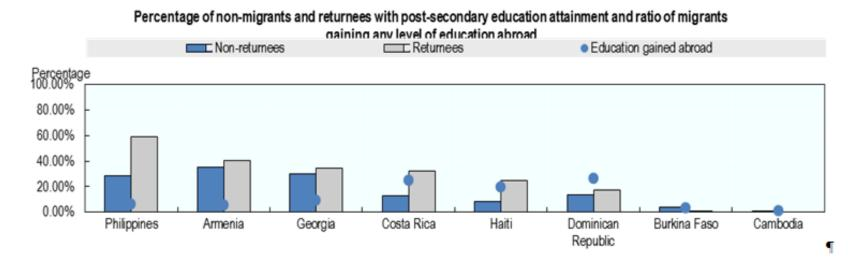
1

Policies to attract back their nationals abroad Return migrants with Migrants with intention intention to stay to return Returnees residing back Nationals residing in Return in home countries host countries Migrants without Return migrants with intention to return intention to re-emigrate Policies to support reintegration of returnees

Figure-6.18. Typology of return policies in countries of origin



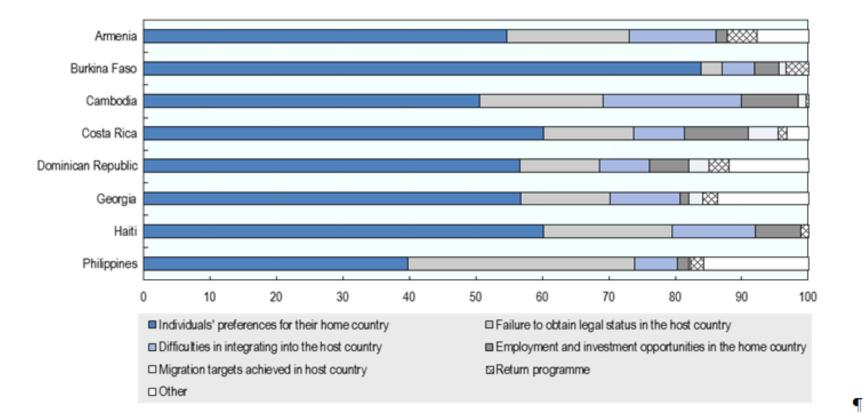
Figure 6.17. Share of individuals with post-secondary education among the groups of non-migrants and return migrants ¶



Co-funded by the Erasmus+ Programme of the European Union



Figure 6.19. Reasons returnees came back to their origin countries





ſ

□No such challenges Find a job in general Find a job corresponding own skills □ Reintegrate into society Deficient health system □ Other Burkina Faso B Costa Rica 82 Dominican Republic Philippines 8 Armenia Cambodia 1883 Georgia IЯ Haiti 20 30 50 70 10 40 60 80 90 100 0

Figure 6.20. Challenges faced in the origin countries after

return



Table 2

Aid, exports, and remittances

(1990-97 Averages, percentages)

	<u>Remittances</u> GDP	<u>Aid</u> GNI	Exports GDP
CE Europe & Central Asia	4.16%	2.70%	37.00%
Turkey	1.96%	0.33%	17.82%
East Asia & Pacific	1.05%	3.41%	42.88%
Philippines	5.46%	1.96%	34.67%
Indonesia	0.24%	1.07%	26.82%
Latin America & Caribbean	2.17%	4.56%	27.54%
Colombia	1.16%	0.23%	17.24%
Mexico	1.19%	0.09%	21.92%
Middle East & N. Africa	7.19%	3.07%	32.20%
Egypt	8.69%	6.85%	23.84%
Morocco	6.68	2.76	26.08
South Asia	2.87%	4.68%	17.50%
Bangladesh	3.05%	4.49%	9.19%
India	1.59%	0.64%	9.70%
Sub-Saharan Africa	3.71%	15.06%	27.42%
Ethiopia	0.28%	16.89%	10.15%
Nigeria	2.11%	0.91%	43.13%
Senegal	3.04%	12.99%	28.84%

Source: World Bank data

From R Faini. 2003, Migration, Remittances and Growth mimeo.





- Trade, Migration and Aid
- Complement or substitute?



Migration is good when the country is close to the transition point

- When the economy at large is able to receive remittances and profit of them
- When the economy is able to reintegrate migrants
- In other cases migration could damage the sending country and slow down development





The market can do a lot but institutions can do more

- Social remittances from democratic countries can help
- Docquier, Lodogiani, Rapoport and Schiff (2011)





• Which are the conditions that favour a good impact of emigration for sending countries?

- Share of emigrant on native population
- (consumption and labour force)
- Fertility
- The level of development of the sending area.





• Which are the conditions that favour a good impact of emigration for sending countries?

- Share of emigrant on native population
- (consumption and labour force)
- Fertility
- The level of development of the sending area.



P eggy Lewitt (1998) coined the term "social remittances" to define the diffusion of ideas, values, beliefs, norms of behavior, practices, and social capital.

Since then social remittances have been understood as non-financial assets acquired as a result of migration and eventually transferred to others, usually the home regions of migrants.

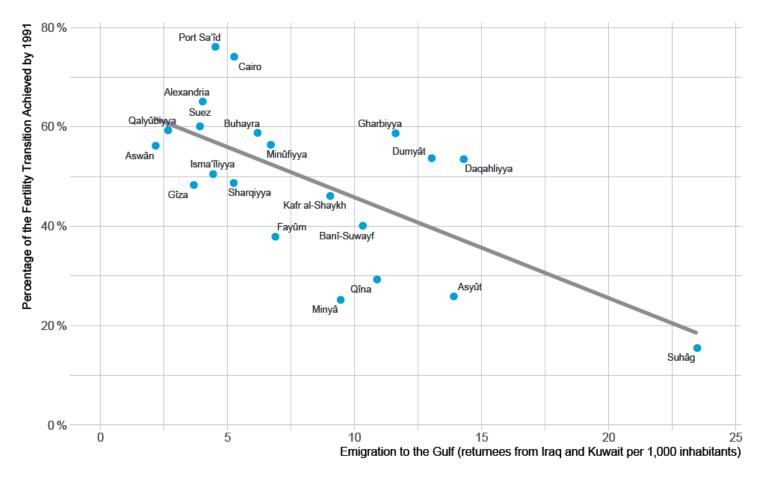


- Three conditions are necessary for the transfer:
- first, the migrant has to adopt different behavior and to understand and like the alternative way of organizing society that is prevalent in the destination country;
- second, he or she has to bring back home these differing ways of life; and
- third, the home society meaning family, civil society, and institutions – has to be ready for a change.

Co-funded by the Erasmus+ Programme of the European Union



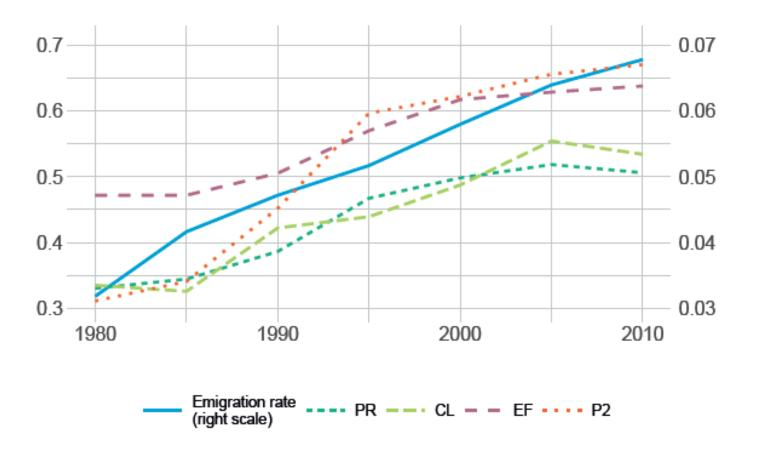
Figure 4.6 Emigration to the Gulf and the transition of fertility in Egypt at the time of the Gulf war, 1991



Source: Own elaboration based on Fargues 2007, p.175.



Figure 4.7 Democracy and emigration rates over time, 1980-2010



Source: Docquier et al. 2016.

PR political rights, CL Civil liberty, EF Economic Freedom of the World, P2 Composite index Polity2



- Beine, M., F. Docquier, and M. Schiff (2013). International Migration, Transfer of Norms and Home Country Fertility, Canadian Journal of Economics.
- Docquier, F., E. Lodigiani, H. Rapoport, and M. Schiff (2011). Emigration and Democracy, World Bank Policy Research Working Paper No. 5557
- Spilimbergo, Antonio. 2009. "Democracy and Foreign Education." *American Economic Review*, 99(1): 528-43.
- Fargues (2007). The Demographic Benefit of International Migration: a Hypothesis and its Application to Middle Eastern and North African Countries. in Ozden, C. and M. Schiff (eds.), International Migration, Economic Development and Policy, World Bank: Washington, DC.
- Marta *Ruiz-Arranz* & Paola *Giuliano*, 2005. "Remittances, Financial Development, and Growth," IMF Working Papers 05/234, International Monetary Fund.
- Aggarwal, Demirguç-Kunt and Martinez Peria (2011) "<u>Do Remittances Promote Financial Development</u>?" *Journal of Development Economics* 96(2): 255-264





- John Bibson David McKenzie, 2011, Eight Questions about brain drain, Policy Research Working Paper 5668
- F.Doquier and H.Rapoport, Globalization, brain drain and development, UCL D.P.2011-9
- S. Commander, M. Kangasniemi, L.A.Winters, 2003, Brain drain: Curse or boon? A Survey of the Literature, IZA D.P.809.
- Bruekers H. et al. 2011, The Battle for Brain, FRD web.
- Venturini A., Narazani E, 2011, Higly Skilled Migrants in the SEM and Subsharan Africa, AN.CARIM

Co-funded by the Erasmus+ Programme of the European Union



- Beine, M., F. Docquier, and M. Schiff (2013). International Migration, Transfer of Norms and Home Country Fertility, Canadian Journal of Economics.
- Docquier, F., E. Lodigiani, H. Rapoport, and M. Schiff (2011). Emigration and Democracy, World Bank Policy Research Working Paper No. 5557
- Spilimbergo, Antonio. 2009. "Democracy and Foreign Education." *American Economic Review*, 99(1): 528-43.
- Fargues (2007). The Demographic Benefit of International Migration: a Hypothesis and its Application to Middle Eastern and North African Countries. in Ozden, C. and M. Schiff (eds.), International Migration, Economic Development and Policy, World Bank: Washington, DC.
- Marta *Ruiz-Arranz* & Paola *Giuliano*, 2005. "Remittances, Financial Development, and Growth," IMF Working Papers 05/234, International Monetary Fund.
- Aggarwal, Demirguç-Kunt and Martinez Peria (2011) "<u>Do Remittances Promote Financial Development</u>?" Journal of Development Economics 96(2): 255-264